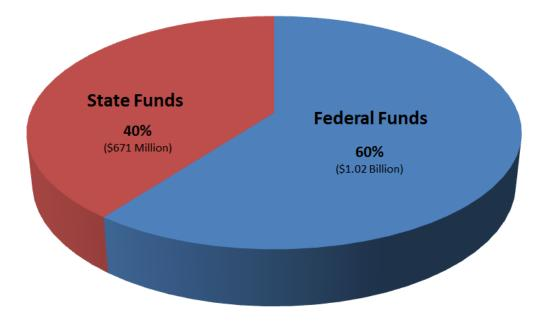
PROVIDER TAXES Overview

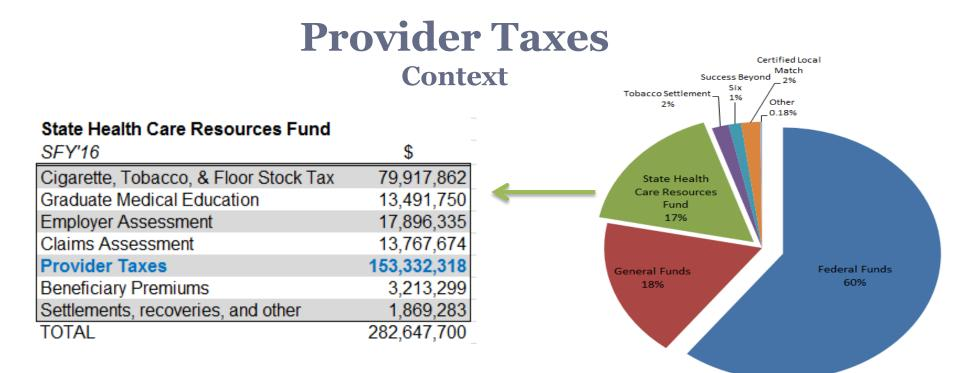
Nolan Langweil, Joint Fiscal Office Jennifer Carbee, Office of Legislative Council January 19, 2017



Provider Taxes Context

• **SFY 2016**: <u>TOTAL</u> Medicaid spending was \$1.69 billion.





- Vermont's provider tax revenues are deposited into the *State Health Care Resources Fund*
- Provider taxes account for:
 - 9% of TOTAL funding sources for Medicaid (including federal dollars).
 - 23% of state dollars used for Medicaid
 - 54% of revenues in the state health care resources fund

Provider Tax Overview

- States can use provider tax revenues as part of the state share of Medicaid
- Federal law <u>does not</u> prohibit provider tax revenue from exceeding 25% of the State Medicaid dollars used to get federal match
 - Unless it does....
 - 42 USC § 1396b(w)(5) says there is a 25% cap
 - But 42 USC § 1396b(w)(1)(A)(iv) says (w)(5) applied "only with respect to State fiscal years (or portions thereof) occurring on or after January 1, 1992, and before October 1, 1995"
 - Still waiting on final confirmation from CMS

Provider Tax Overview

- Provider taxes must comply with federal law, including:
 - Must be broad based must apply across class of health care items/services/providers
 - Must be uniformly applied e.g., same licensing fee across class, same per-bed licensing fee across class, same assessment rate on gross or net receipts
 - Must <u>not</u> hold providers harmless cannot guarantee, directly or indirectly, that tax paid will be returned to providers to make them whole
 - Safe harbor: presumption that this requirement is met if tax is ≤ 6 percent of net patient revenue

Current Vermont Provider Tax



			Est.		
Class of Provider	Rate	Rev. Equivalent	FY'16	SFY'17	
Hospitals	6%	6%	\$131,712,103	\$142,286,414	
Nursing Homes	\$4,919.53 per bed	6%	\$15,681,383	\$15,039,003	
Home Health *	3.63% (FY'17 & '18)	3.63%	\$4,488,435	\$4,793,713	
Intermediate Care Facilities	5.9%	5.9%	\$73,308	\$73,708	
Pharmacy	\$0.10/script	N/A	\$783,689	\$780,000	
Ambulance **	3.3%	3.3%		\$1,200,000	
TOTAL			\$152,738,918	\$164,172,838	

* In FY'19 Home Health will revert back to 19.3% of net operating revenue

** Ambulance provider tax went into effect 7/1/16

Act 134 of 2016 (H.873 Misc Tax Bill)

Provider Tax: Classes

19 Federal Classes of Health Care Services

Inpatient hospital services*	Services of managed care organizations	Therapist services		
Outpatient hospital services*	Ambulatory service centers	Nursing services		
Nursing facility services*	Dental services	Laboratory and x-ray services		
Services of intermediate care facilities*	Podiatric services	Emergency ambulance services*		
Physicians' services	Chiropractic services	Other health care items or		
Home health care services*	Optometric services	services for which the state has enacted a licensing or certification fee		
Outpatient prescription drugs*	Psychological services			

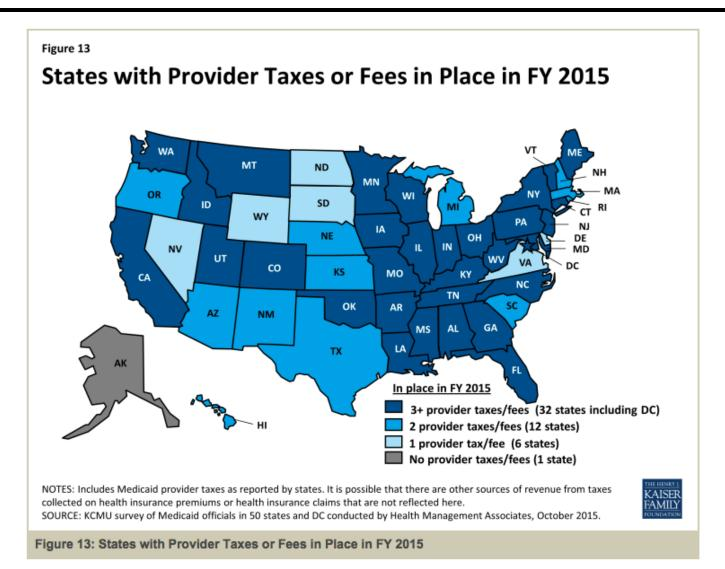


Based on a 50-state survey conducted by Kaiser in Oct. 2015:

- In 2003, 21 states had at least one provider tax. By 2013, all but one state (Alaska) had at least one provider tax.
- The most common type of provider tax in place was for nursing homes (44 states), followed by Hospitals (39 states) and Intermediate Care Facilities (37 states).

Source: Kaiser Commission on Medicaid and Uninsured Survey of Medicaid officials in 50 states and DC. Conducted by Health Management Associates, October 2015

Provider Taxes: Other States



Source: Kaiser Commission on Medicaid and Uninsured Survey of Medicaid officials in 50 states and DC. Conducted by Health Management Associates, October 2015

Provider Taxes in all 50 states and DC



Source: Kaiser Commission on Medicaid and Uninsured Survey of Medicaid officials in 50 states and DC. Conducted by Health Management Associates, October 2015

States	Hospitals Intermediate Car Facilities			Nursing Facilities		Other		Any Provider Tax		
	2015	2016	2015	2016	2015	2016	2015	2016	2015	2016
Alabama	Х	x			X	x	X	X	X	Х
Alaska										
Arizona	X	x			X	x			X	X
Arkansas	X	x	X	x	X	x			X	X
California	X	X	X	x	X	x	x	x	X	X
Colorado	X	x	X	x	X	x			x	x
Connecticut	X	x	X	x	X	x		x	X	X
Delaware					X	x			X	X
DC		X	X	X	X	X	X	X	X	x
Florida	X	X	X	x	X	x			X	x
Georgia	X	X	x	X	X	X			X	X
Hawaii	X	X			X	х			X	х
Idaho	X	x	X	x	X	x			X	X
Illinois	X	X	X	X	X	х			X	х
Indiana	X	X	X	X	X	X			X	X
lowa	X	x	X	x	X	x			x	x
Kansas	X	X			X	x			X	X
Kentucky	X	X	X	x	X	x	X*	X*	X	x
Louisiana			x	X	X	X	X	X	X	X
Maine	X	X	X	x	X	х	X	X	X	х
Maryland	X	X	x	X	X	X	X	X	X	x
Massachusetts	x	x			X	x			x	x
Michigan	X	X			X	x		x	X	X
Minnesota	x	x	X	x	X	x	X	X	X	X
Mississippi	х	x	X	x	X	x	x	x	X	x
Missouri	X	x	X	x	X	x	X*	X*	X	x
Montana	X	X	X	х	X	X			X	X
Nebraska			X	x	X	x			x	x
Nevada					X	x			X	X
New Hampshire	X	x			X	x			X	x
New Jersey	X	X	X	Х	X	X	X*	X*	X	X
New Mexico							X*	X*	X	X
New York	X	X	X	X	X	X	X*	X*	X	X
North Carolina	X	X	X	x	X	X			X	х
North Dakota			X	X					X	x
Ohio	X	x	X	x	X	x			X	X
Oklahoma	X	x	X	x	X	x			X	x
Oregon	x	x			X	x			X	x
Pennsylvania	х	x	X	х	X	x	X*	X*	x	X
Rhode Island	x	x			X	x			x	x
South Carolina	X	x	X	х					X	X
South Dakota			X	x					X	X
Tennessee	x	x	X	x	X	x	X	x	X	X
Texas			X	x			X	X	X	x
Utah	x	x	X	x	X	x		X	X	X
Vermont	X	X	X	x	X	x	X*	X*	X	x
Virginia			X	X					X	X
Washington	х	X	X	x	X	х			X	X
West Virginia	X	X	X	X	X	X	X*	X*	X	X
Wisconsin	X	X	X	x	X	X	X	X	X	X
Wyoming					X	X			X	X
Totals	39	40	37	37	44	44	19	22	50	50